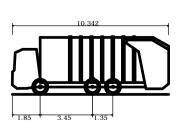


## MILL ROAD ACCESS -GENERAL ARRANGEMENT SCALE 1:250

SURFACE WATER CONNECTIONS FROM EXISTING ACCESS ROAD DRAINAGE TO BE INVESTIGATED AND OUTFALL LOCATION CONFIRMED PRIOR TO COMMENCEMENT OF WORKS

ALL NEW DRAINAGE CONNECTIONS AND NEW SERVICES TO BE INSTALLED PRIOR TO COMMENCEMENT OF JUNCTION WORKS

BOND COATS SHALL BE APPLIED BETWEEN BOUND LAYERS OF BITUMINOUS MATERIALS BY METERED MECHANICAL SPRAYING EQUIPMENT. BOND COATS SHALL HAVE A BBA CERTIFICATION AND COMPLY WITH CL.920, VOL1, MCHW



Essex Large Refuse Vehicle (3 axle) Overall Length Overall Width Overall Body Height Min Body Ground Clearance Track Width Lock to lock time Kerb to Kerb Turning Radius



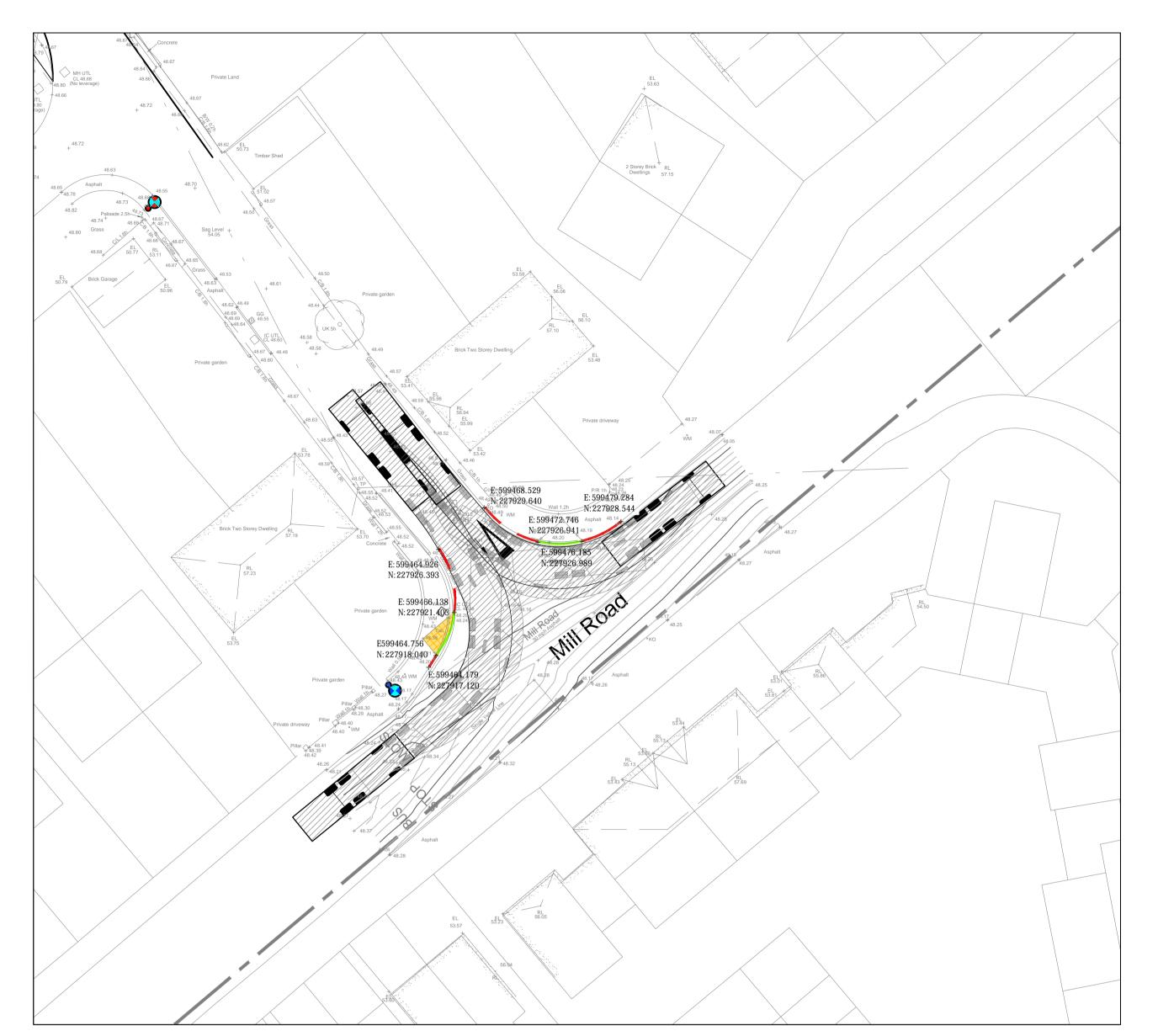
NOTES FOR COLUMNS NC18 AND NC19

TRANSFER EXISTING SCHOOL CROSSING SIGN AND WIG WAG SIGN TO THE NEW COLUMNS AND REMOVE THE EXISTING POST. SOLAR PANEL AND EQUIPMENT TO BE RETURNED TO ECC SPRINGFIELD DEPOT

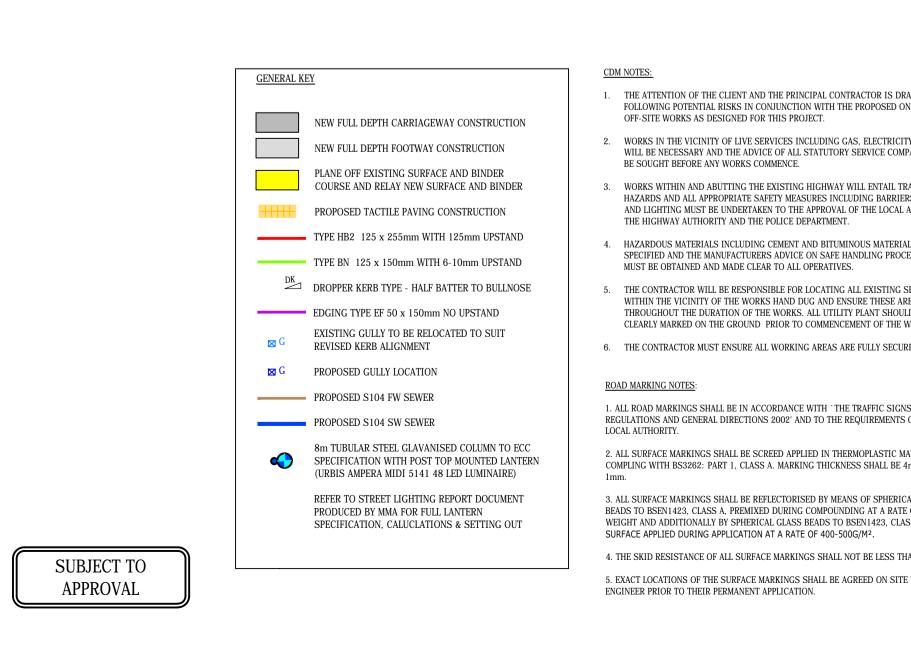
SIGNS SHALL BE MOUNTED ON OFF SET BRACKETS SO THAT THE SIGNS DO NOT OVERHANG PRIVATE PROPERTY.

NON -HIGHWAY SIGNS SHALL BE TRANSFERRED TO THE NEW COLUMNS.

SITE SPECIFIC COLUMN DATA SHEETS TO BE PROVIDED BY THE COLUMN MANUFACTURER



## MILL ROAD ACCESS TRACKING AND SETTING OUT SCALE 1:250



CONSTRUCTION ISSUE

			D	NOTE REGARDING CO	DLUMNS NC18 AND NC19 ADDED	DE	AF	СВР	18.01.17
			С		LE REMODELLED, ADDITIONAL CONSTRUCTION DETAILS	AF	AF	СВР	04.07.1
	NOT	<u>ES:</u>	В	EXTENT OF S278	WORKS UPDATED	AF	AF	CBP	12.05.10
	1.	THIS DRAWING IS TO BE READ IN CONJUNCTION WITH THE	А	UPDATED WITH I	TEMS RAISED IN STAGE 2 RSA	AF	AF	TRF	12.04.16
DRAWN TO THE		RELEVANT SPECIFICATION AND ALL OTHER RELATED DRAWINGS ISSUED BY THE ENGINEER.	Rev	Description		Drn	Chk	Арр	Date
OON-SITE AND CITY AND BT OMPANIES MUST	2. 3.	DO NOT SCALE FROM THIS DRAWING. WORK FROM FIGURED DIMENSIONS ONLY. ALL DIMENSIONS SHOWN ON THIS DRAWING ARE IN MILLIMETRES UNLESS OTHERWISE STATED.	ARDENT CONSULTING						
TRAFFIC RIERS, SIGNS AL AUTHORITY,	4.	ALL DIMENSIONS, LEVELS OTHERWISE STATED. ALL DIMENSIONS, LEVELS AND SURVEY GRID CO-ORDINATES ARE TO BE CHECKED ON SITE AND THE ENGINEER NOTIFIED IMMEDIATELY OF ANY DISCREPANCIES PRIOR TO THE COMMENCEMENT OF THE WORKS.	Suite 207 One Alie Street London E1 8DE Worksafe Consultant www.smasltd.com					afe ant d.com	
RIALS ARE OCEDURES	5.	NO DEVIATION FROM THE DETAILS SHOWN ON THIS DRAWING IS PERMITTED WITHOUT PRIOR PERMISSION FROM THE ENGINEER.	Tel: 020 7680 4088       SSIP         Fax: 020 7488 3736       Iso 9001         Web: www.ardent-ce.co.uk       BUREAU VERITAS						
G SERVICES ARE PROTECTED DULD BE IE WORKS. CURE.	6.	ALL MATERIALS AND WORKMANSHIP SHALL COMPLY FULLY WITH THE MANUAL OF CONTRACT DOCUMENTS FOR HIGHWAY WORKS, VOLUME ONE, SPECIFICATION FOR HIGHWAY WORKS AND THE LOCAL AUTHORITY ESSEX COUNTY COUNCIL SPECIFICATION FOR ROAD CONSTRUCTION AND STANDARD DETAILS	E-mail: enquiries@ardent-ce.co.uk Client SEVERALLS HOSPITAL						
	7.	THE CONTRACTOR SHALL UNDERTAKE SUCH MATERIALS TESTING AS INDICATED IN THE SPECIFICATIONS AND SHALL INCLUDE THE COST OF TESTING IN THE TENDER. Project Title:							
GNS TS OF THE	8.	UNLESS STATED OTHERWISE, ALL EXCAVATED MATERIAL SHALL BE DISPOSED OF AT AN APPROVED TIP OFF-SITE.	SEVERALLS HOSPITAL, COLCHESTER						
E MATERIAL E 4mm + OR -	9.	THE PUBLIC HIGHWAY AND WORKS WILL BE KEPT CLEAN AND FREE OF DEBRIS BY USE OF WHEEL WASHING FACILITIES AND ROAD SWEEPERS TO THE COUNCIL'S SATISFACTION.							
RICAL GLASS ATE OF 20% BY LASS B,	10.	ALL SETTING OUT SHALL BE AGREED ON-SITE WITH THE ENGINEER, PRIOR TO THE COMMENCEMENT OF THE WORKS.	AREA F2 - MILL ROAD ACCESS						
,	11.	THIS DRAWING HAS BEEN BASED UPON A TOPOGRAPHICAL SURVEY PRODUCED BY SURVEY SOLUTIONS, REFERENCE 16228se-01B, DATED SEPTEMBER 2015		52/8 0			IVIE		
THAN 55.			A1 S	Scale	Date	De	signeo	d by	
ITE WITH THE	12.	UPON COMPLETION OF THE WORKS, THE CONTRACTOR SHALL UNDERTAKE ALL NECESSARY MAINTENANCE REPAIRS TO RETURN THE HIGHWAY TO ITS FORMER CONDITION.		1:250	MARCH 2016	$\perp$	DE		
			Dra	wn by	Checked by	Ap	prove	-	
	13.	THE CONTRACTOR SHALL BE RESPONSIBLE FOR OBTAINING ALL NECESSARY APPROVALS FROM THE LOCAL AUTHORITY PRIOR TO COMMENCING WORKS ON THE HIGHWAY.	<b>D</b>	AF	AF			CBP	1
			Drawing NumberC623 - 110RevDD						_
		File Location: y:\arder	nt project	s\c623 - severalls hosptia	al detailed design\technical\acad\drawir	1gs\c623_	_110-111 mi	ill road acc	